First Session



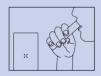
1 Flower: Grind material and pack tightly into oven.



2 Concentrates: Remove oven screen. Open concentrate chamber lid. Place material within circle. Close lid, and place insert into oven.



Press and release mouthpiece to power on your PAX PLUS.

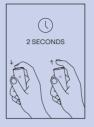


Wait for "X" to turn green. Enjoy. Remember: sip don't rip.



5 Use included maintenance kit to clean device every 3-5 uses. Visit pax.com/ support for tips.

Experience Modes



With device powered on, long-press mouthpiece for 2 seconds and release.

Use short presses to cycle through Experience Modes.

To select a Mode, long-press mouthpiece again or simply shake your PAX PLUS.



STEALTH MODE

Produces minimal vapor; dims LEDs and vibration settings for discreet sessions.



EFFICIENCY MODE

Conserves material for longer lasting sessions.



FLAVOR MODE

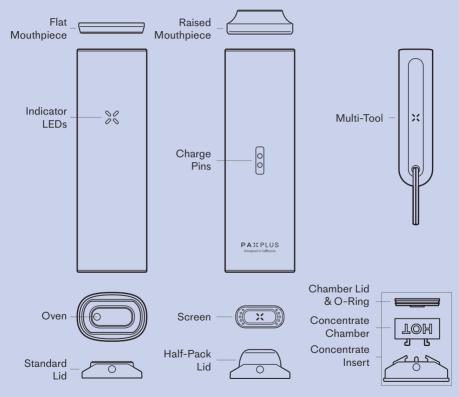
Delivers a balance of flavor and vapor throughout your sessions.



BOOST MODE

Provides maximum vapor production, ideal for concentrates

Device Anatomy



Read all the safety information included before using this device.



<u>MagicVaporizers</u> – Europe's Best Shop for Vaporizers

- Lowest prices
- Fastest shipping
- Most trusted warranty



